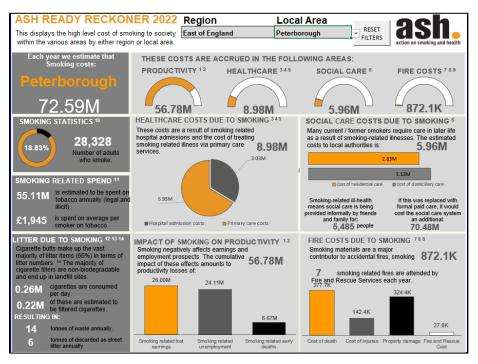
Adults and Health Committee Meeting

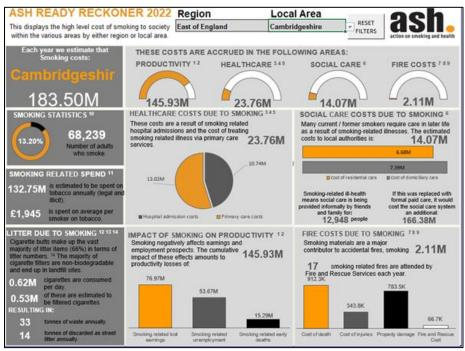
Report title: Integrated Tobacco Control in the Cambridgeshire and

Peterborough System

Appendix 1: Supporting data pack.

Ref. 1.2 p 2 Costs of smoking to the Cambridgeshire and Peterborough systems (Action on Smoking and Health (ASH) Ready Reckoner





Smoking Rates and Trends

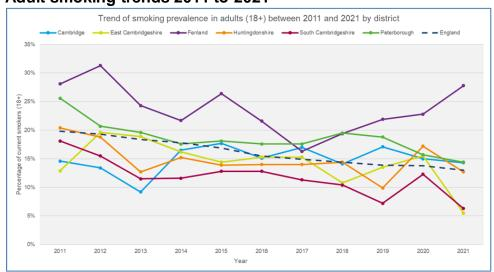
Proportion of population who smoke nationally, regionally and by local authority.

	Smoking Status		
Geographical Area	Current smokers	Ex-smokers	Never smoked
England	13.0%	25.7%	61.3%
East of England	12.9%	27.9%	59.2%
Cambridgeshire	13.2%	27.3%	59.5%
Cambridge	14.3%	24.8%	60.8%
East Cambridgeshire	5.5%	31.2%	63.3%
South Cambridgeshire	6.3%	30.3%	63.5%
Fenland	27.8%	29.9%	42.3%
Huntingdonshire	12.7%	23.3%	64.3%
Peterborough	14.4%	24.0%	61.7%

Source: Annual Population Survey, Smoking prevalence in adults (18+), 2021

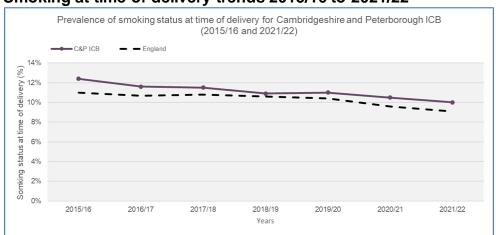
https://fingertips.phe.org.uk/profile/tobacco-control

Adult smoking trends 2011 to 2021



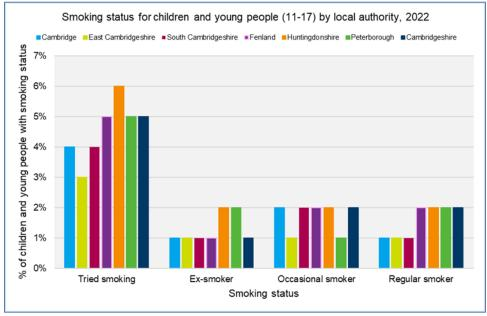
Source: Annual Population Survey, Smoking prevalence in adults (18+), 2021 https://fingertips.phe.org.uk/profile/tobacco-control

Smoking at time of delivery trends 2015/16 to 2021/22



Sources: C & P ICB SATOD Data and NHS Digital/PHE (https://fingertips.phe.org.uk/profile/tobacco-control/)

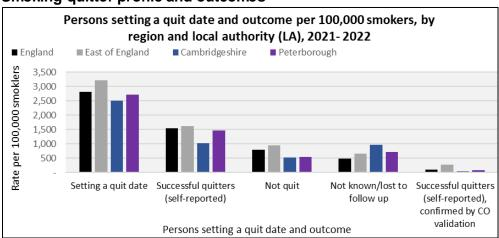
Smoking status for children and young people by local authority



Source: Health-Related Behaviour Survey (HRBS), 2022 https://sheu.org.uk/content/page/secondary-schools-health-related-behaviour-questionnaire

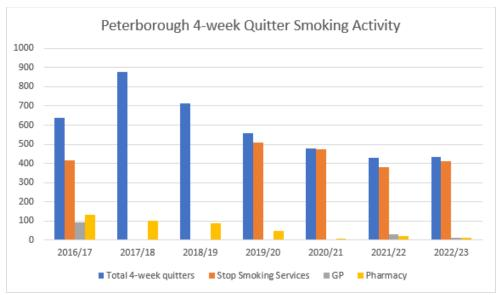
Stop Smoking Service outcomes.

Smoking quitter profile and outcomes



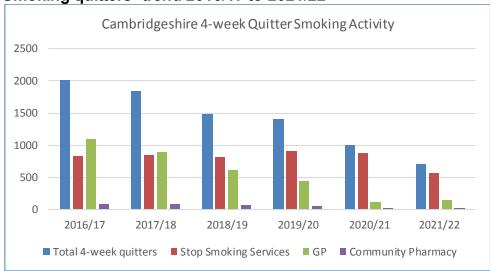
Source: NHS Digital, Persons setting a quit date and outcome per 100,000 smokers, by region and local authority (LA), April 21 - March 22. https://digital.nhs.uk/data-and-information/publications/statistical/statistics-on-nhs-stop-smoking-services-inengland/april-2021-to-march-

Smoking quitters' trend 2016/17 to 2021/22



Source: Stop Smoking Services

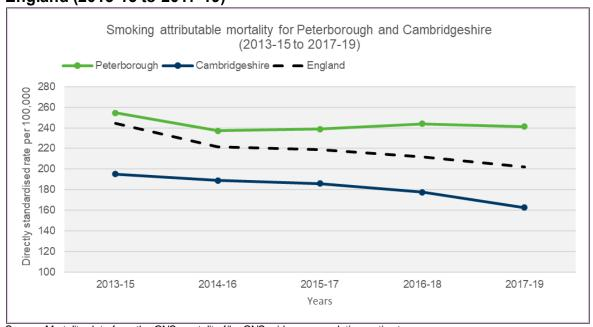
Smoking quitters' trend 2016/17 to 2021/22



Source: Stop Smoking Services

Smoking attributable mortality and morbidity.

Smoking attributable mortality for Peterborough and Cambridgeshire against England (2013-15 to 2017-19)

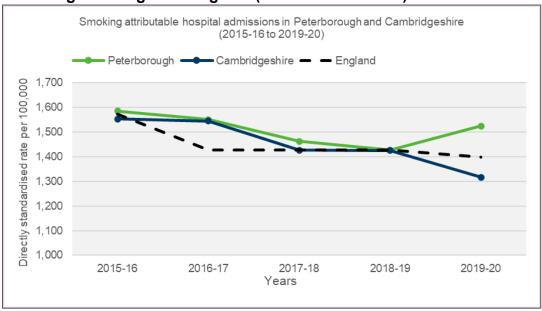


Source: Mortality data from the ONS mortality file; ONS mid-year population estimates.

Smoking prevalence data from Annual Population Survey; and relative risks from the Royal College of Physician's Report 'Hiding in Plain Sight, 2013-15 to 2017-19

https://fingertips.phe.org.uk/profile/tobacco-control

Smoking attributable hospital admissions for Peterborough and Cambridgeshire against England (2015-16 to 2019-20)



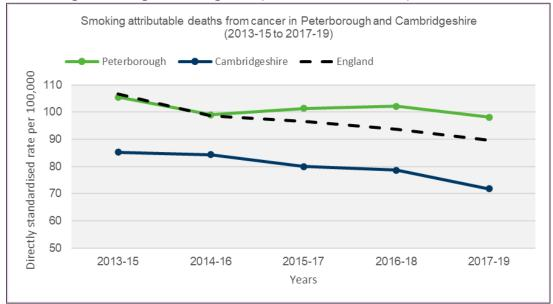
Source: Mortality data from the ONS mortality file; ONS mid-year population estimates.

Smoking prevalence data from Annual Population Survey; and relative risks from the Royal College of Physician's Report

'Hiding in Plain Sight, 2013-15 to 2017-19

https://fingertips.phe.org.uk/profile/tobacco-control

Smoking attributable mortality from cancer for Peterborough and Cambridgeshire against England (2013-15 to 2017-19)

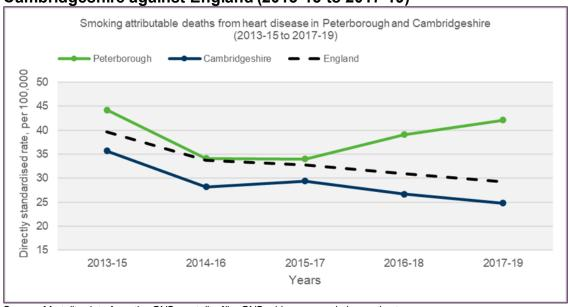


Source: Mortality data from the ONS mortality file; ONS mid-year population estimates.

Smoking prevalence data from Annual Population Survey; and relative risks from the Royal College of Physician's Report Hiding in Plain Sight, 2013-15 to 2017-19

https://fingertips.phe.org.uk/profile/tobacco-control

Smoking attributable mortality from heart disease for Peterborough and Cambridgeshire against England (2013-15 to 2017-19)

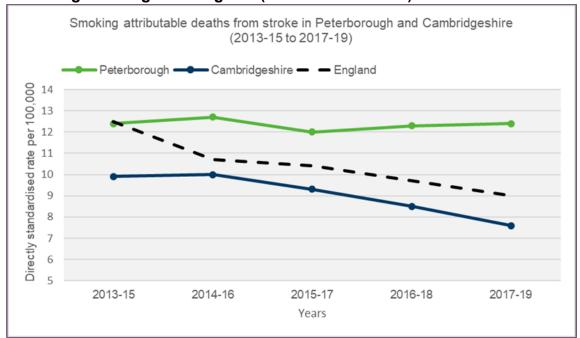


Source: Mortality data from the ONS mortality file; ONS mid-year population estimates.

Smoking prevalence data from Annual Population Survey; and relative risks from the Royal College of Physician's Report 'Hiding in Plain Sight, 2013-15 to 2017-19

https://fingertips.phe.org.uk/profile/tobacco-control

Smoking attributable mortality from stroke for Peterborough and Cambridgeshire against England (2013-15 to 2017-19)



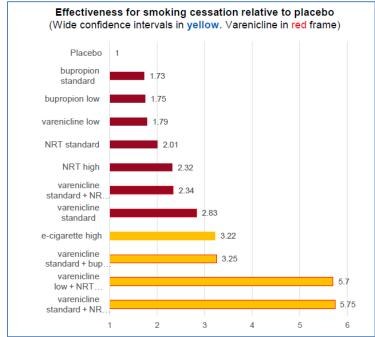
Source: Mortality data from the ONS mortality file; ONS mid-year population estimates.

Smoking prevalence data from Annual Population Survey; and relative risks from the Royal College of Physician's Report 'Hiding in Plain Sight, 2013-15 to 2017-19

https://fingertips.phe.org.uk/profile/tobacco-control

Treating smoking medication

Effectiveness of medications to support stopping smoking



Source: Office for Health Improvement and Disparities (OHID) 2023

This page is intentionally left blank